Value Partners Classic Fund

NAV per unit: Class A USD - USD304.95 | Class B USD - USD132.83 | Class C USD - USD16.62

Fund size : USD811.2 million





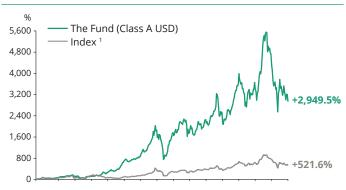
January 2024

- Value Partners Classic Fund (The "Fund") primarily invests in markets of the Asia-Pacific region, with a Greater China focus.
- The Fund invests in China-related companies and emerging markets which involve certain risks not typically associated with investment in more developed markets, such as greater political, tax, economic, foreign exchange, liquidity and regulatory risks.
- The Fund is also subject to concentration risk due to its concentration in Asia-Pacific region, particularly China-related companies. The value of the Fund can be extremely volatile and could go down substantially within a short period of time. It is possible that the entire value of your investment could be lost.
- The Fund may also invest in derivatives which can involve material risks, e.g. counterparty default risk, insolvency or liquidity risk, and may expose
 the Fund to significant losses.
- In respect of the distribution units for the Fund, the Manager currently intends to make monthly dividend distribution. However, the distribution rate is not guaranteed. Distribution yield is not indicative of the return of the Fund. Distribution may be paid from capital of the Fund. Investors should note that where the payment of distributions are paid out of capital, this represents and amounts to a return or withdrawal of part of the amount you originally invested or capital gains attributable to that and may result in an immediate decrease in the value of units.
- · You should not make investment decision on the basis of this material alone. Please read the explanatory memorandum for details and risk factors.

Investment objective

The Fund aims to achieve consistent superior returns through an investment discipline that places emphasis on the fundamental value of potential investments, which the Manager believes are being traded at deep discounts to their intrinsic values. The Fund will concentrate on investing in the markets of the Asia Pacific region (particularly in Greater China region) but without fixed geographical, sectoral or industry weightings.

Performance since launch



 $1993 \quad 1996 \, 1998 \, 2000 \, 2002 \, 2004 \, 2006 \, 2008 \, 2010 \, 2012 \, 2014 \, 2016 \, 2018 \, 2020 \, 2022 \, 2024$

Performance update

	USD Class A	USD	USD	Index 1
Year-to-date	-7.5%	-7.6%	-7.5%	-7.3%
One month	-7.5%	-7.6%	-7.5%	-7.3%
One year	-21.2%	-21.6%	-21.6%	-17.3%
Three years	-43.7%	-44.5%	-44.6%	-39.4%
Five years	-2.7%	-4.9%	-5.2%	-5.5%
Total return since launch	+2,949.5%	+1,228.3%	+66.2%	+521.6%
Annualized return since launch ^	+11.7%	+9.8%	+3.6%	+6.1%

NAVs & codes

Classes ²	NAV	ISIN	Bloomberg
Class A USD	304.95	HK0000264868	VLPARAI HK
Class B USD	132.83	HK0000264876	VLPARBI HK
Class C USD	16.62	HK0000264884	VLPARCI HK
Class C HKD ³	129.9551	HK0000264884	VLPARCI HK
Class C RMB	12.33	HK0000264926	VLCHCRM HK
Class C AUD Hedged	11.99	HK0000264892	VLCHAUD HK
Class C CAD Hedged	12.42	HK0000264900	VLCHCAD HK
Class C HKD Hedged	10.80	HK0000264934	VLCHCHH HK
Class C NZD Hedged	12.77	HK0000264918	VLCHNZD HK
Class C RMB Hedged	11.23	HK0000264942	VLCHCRH HK
Class C USD MDis	6.70	HK0000360880	VLCCMDU HK
Class C HKD MDis	6.70	HK0000360898	VLCCMDH HK
Class C RMB MDis	7.10	HK0000362241	VLCCMDR HK
Class C RMB Hedged MDis	6.32	HK0000362258	VLCCMRH HK
Class C RMB Hedged MDis	6.32	HK0000362258	VLCCMRH HK

Dividend information - Class C MDis 4

Classes ²	Dividend per unit	Annualized yield	Ex-dividend date
Class C USD MDis	0.0196	3.5%	31-1-2024
Class C HKD MDis	0.0194	3.5%	31-1-2024
Class C RMB MDis	0.0067	1.1%	31-1-2024
Class C RMB Hedged MDis	0.0063	1.2%	31-1-2024

The Fund - Class A USD: Monthly performance from 1 Jan 2015 to 31 Jan 2024

								,					
Year	Jan	Feb	Mar	Apr	May	Jun	Jul	Aug	Sep	Oct	Nov	Dec	Annual
2015	+0.3%	+2.4%	+3.7%	+17.1%	-1.5%	-3.5%	-11.0%	-11.6%	+0.2%	+6.5%	-3.8%	+2.9%	-1.5%
2016	-15.9%	-1.5%	+8.7%	+0.2%	-1.4%	+2.4%	+5.0%	+7.4%	+1.4%	-1.8%	-0.2%	-5.0%	-3.2%
2017	+6.1%	+1.9%	+3.7%	+2.6%	+5.7%	+3.0%	+4.5%	+3.5%	+0.3%	+4.9%	-0.1%	+1.8%	+44.9%
2018	+10.8%	-5.7%	-2.5%	-1.8%	+1.5%	-5.8%	-0.2%	-4.4%	-1.1%	-13.7%	+4.8%	-5.8%	-23.1%
2019	+10.6%	+7.2%	+2.4%	+1.5%	-10.3%	+7.1%	-0.5%	-1.5%	+0.3%	+5.5%	+1.4%	+6.4%	+32.4%
2020	-7.3%	-1.3%	-10.0%	+8.2%	+2.4%	+9.9%	+6.9%	+3.4%	-1.7%	+4.4%	+10.2%	+9.7%	+37.6%
2021	+4.9%	+2.1%	-3.7%	+5.1%	+1.0%	-0.3%	-12.7%	+4.1%	-3.0%	+1.6%	-3.2%	-1.3%	-6.6%
2022	-8.3%	-4.9%	-8.9%	-5.4%	+1.7%	+2.3%	-7.0%	+1.3%	-12.2%	-15.0%	+26.0%	+3.9%	-28.1%
2023	+11.5%	-8.5%	+1.9%	-3.8%	-5.7%	+3.2%	+7.2%	-6.1%	-3.9%	-5.2%	+6.8%	-0.4%	-5.0%
2024 (YTD)	-7.5%												-7.5%

 $^{^{\}wedge} \ \ \textit{Annualized return is calculated from inception based on published NAV}.$



Top holdings

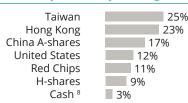
Name	Industry ⁵	% ⁶
Taiwan Semiconductor Manufacturing Co Ltd	Semiconductors & semiconductor equipment	9.7
Tencent Holdings Ltd	Media & entertainment	8.9
PDD Holdings Inc	Retailing	8.1
Kweichow Moutai Co Ltd	Food, beverage & tobacco	6.2
SIIC Environment Holdings Ltd	Utilities	3.7
AIA Group Ltd	Insurance	3.0
China Mobile Ltd	Telecommunication services	2.9
Beijing Tong Ren Tang Chinese Medicine Co Ltd	Pharmaceuticals, biotechnology & life sciences	2.8
Ping An Insurance (Group) Co of China Ltd	Insurance	2.8
New Oriental Education & Technology Group Inc	Consumer services	2.5

These securities constitute 51% of the Fund.

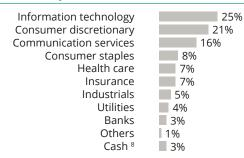
Portfolio characteristics

As at 31 Jan 2024				
Price/earnings ratio			12.3	times
Price/book ratio			1.9 t	imes
Portfolio yield			2.8	8%
	Class A USD	Class B USD	Class C USD	Index ¹
Annualized volatility (3 years) 7	26.2%	26.2%	26.2%	24.8%

Geographical exposure by listing ⁶



Sector exposure 5, 6



Fund facts

Dealing frequency:

Manager: Base currency:	Value Partners Hong Kong Limited USD
Trustee and Ćustodi	an: HSBC Institutional Trust Services (Asia) Limited
Launch date:	1 Apr 1993 - <i>Class A USD</i>
	15 May 1996
	– Class B USD 15 Oct 2009
	- Class C USD
	17 Mar 2014
	– Class C AUD/CAD/NZD Hedged 28 Oct 2015
	– Class C RMB Hedged
	30 Nov 2015
	– Class C HKD Hedged 1 Dec 2015
	- Class C RMB
	16 Oct 2017
Dividend Policy 4:	 Class C USD/HKD/RMB/RMB Hedged MDis Class C MDis – aim at monthly distribution,
Dividend Folley .	class c Mbis aim at monthly distribution,

Class A, B and C are invested in the same fund, Class A and B were no longer issued from 12 Apr 2002 and 15 Oct 2009 respectively. Only Class C is currently available.

Daily dealing (Class C)

subject to Manager's discretion Daily redemption (Class A & B)

Fee structure & Subscription information

	Class A	Class B	Class C		
Minimum subscription	Closed	Closed	USD10,000 or equivalent		
Minimum subsequent subscription	Nil	Nil	USD5,000 or equivalent		
Subscription fee	Closed	Closed	up to 5%		
Management fee	0.75% p.a.	1.25% p.a.	1.25% p.a.		
Performance fee 9	15% of profit (High-on-high principle)				
Redemption fee	Nil				

Senior investment staff

Co-Chairmen & Co-Chief Investment Officers:

<u>Cheah</u> Cheng Hye; Louis <u>So</u> **Deputy Chief Investment Officer, Equities:** <u>Yu</u> Chen Jun Senior Investment Directors: Norman Ho, cfa; Renee Hung Chief Investment Officer, Multi Assets: Kelly Chung, cfa Investment Directors: Lillian Cao; Luo Jing, CFA; Michelle Yu, CFA Senior Fund Manager: Frank Tsui

Key fund and corporate awards



Golden Bull Overseas China Equity Fund (1-Year) 10 ~ China Securities Journal, The Overseas Fund Golden Bull Fund Awards 2020 & 2021

Asia ex-Japan Equity House: Best-in-Class ¹¹ Greater China Equity House: Outstanding Achiever ¹¹ ~ Benchmark Fund of the Year Awards 2018, Hong Kong

Offshore China Equity (10-year) 12

~ Insight & Mandate, Professional Investment Awards 2018

Scan QR code¹³:





Fund documents

Fund notices

Source: Value Partners, HSBC Institutional Trust Services (Asia) Limited, FactSet and Bloomberg, data as at the last valuation date of the month as stated above, unless stated otherwise. Performance is calculated on NAV to NAV in base currency with dividend reinvested and net of fees. All indices are for reference only. Our portfolio discissure policy can be obtained from the Investment Manager upon request to email fis@vp.com.hk.

**© Morningstar 2024, All Rights Reserved. The information contained herein: (1) is proprietary to Morningstar and/or its content providers; (2) may not be copied or distributed; and (3) is not warranted to be accurate, complete or timely. Neither Morningstar nor its content providers are responsible for any damages or losses orising from any use of this information. 1. Index refers to Hang Seng Index (Price Return) and the into account reinvestment of dividend reinvestment whereas Hang Seng Index (Price Return) adoes not take into account reinvestment of dividend reinvestment of the Price Return) and the Indo Seng Index (Price Return) account reinvestment of dividend reinvestment after deduction of withholding to a Dest efforts begin to be set efforts begin in the Fund's base currency. As it is currency of denomination on a best efforts besis, However, the volatility of the hedged classes measured in the Fund's base currency of the hedged classes measured in the Fund's base currency of the hedged classes measured in the Fund's set with the Prince of the Nava Research of the Nava Research their local currency and the Fund's base currency of class. "C" is in USD. The HAO is for reference only and should not be used for subscription or redemption purpose. Conversion to the base currency of Class." In USD. The HAO is for reference only and should not be used for subscription or redemption purp